BASE & CASING



Grade, Red Oak











Celebrating /



HI-33000 5/8" x 3-1/4" Casing STOCK SPECIES: Alder, Knotty Alder, Cherry, Maple, Paint


Grade, Red Oak

years of service.





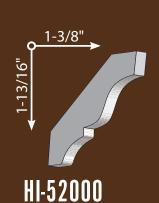




CROWN



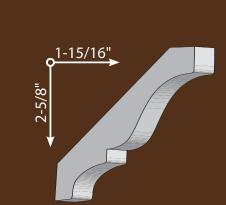
1/2" x 1-5/8" **Traditional Crown** STOCK SPECIES: Alder, Knotty Alder, Cherry, Beech, Maple, Paint Grade, Red Oak



9/16" x 2-1/4" **Traditional Crown** STOCK SPECIES: Alder, Knotty Alder, Cherry, Beech, Hickory, Maple, Paint Grade, Red Oak



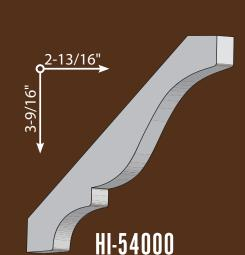
9/16" x 2-5/8" **Traditional Crown** STOCK SPECIES: Alder, Knotty Alder, Cherry, Beech, Hickory, Maple, Paint Grade, Red Oak



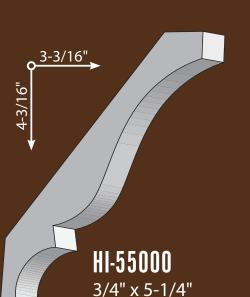
Walnut, White Oak, VG Fir

9/16" x 3-1/4" **Traditional Crown** STOCK SPECIES: Alder, Knotty Alder, Cherry, Beech, Hickory, Rustic Hickory, Jatoba, Mahogany, Maple, Paint Grade, QS Sapele, Red Grandis, Red Oak,

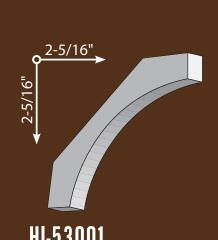
HI-53000



5/8" x 4-1/2" **Traditional Crown** STOCK SPECIES: Alder, Knotty Alder, Beech, Cherry, Hickory, Maple, Paint Grade, Red Oak



Traditional Crown STOCK SPECIES: Alder, Knotty Alder, Cherry, Maple, Paint Grade, Red Oak



HI-53001 3/4" x 3-1/4" Cove Crown **STOCK SPECIES:** Alder, Knotty Alder, Beech, Cherry, Maple, Paint Grade, Red Oak

White Oak, VG Fir



Alder, Knotty Alder, Beech,

Red Oak, White Oak, VG Fir

Cherry, Hickory, Maple,

Paint Grade, QS Sapele,

HI-52032 3/4" x 2-1/4" **Shaker Crown** STOCK SPECIES: Alder, Knotty Alder, Cherry, Maple, Paint Grade, Red Oak

APPLIED



3/8" x 1-3/8" Parting Bead **STOCK SPECIES:** Alder, Knotty Alder, Cherry, Maple, Paint Grade, Red Oak



STOCK SPECIES: Alder, Cherry, Hickory, Mahogany, Maple, Maple, Paint Grade, Paint Grade, QS Sapele, Red Oak, Red Oak, Walnut, White Oak White Oak



III-*I* UUUJ 3/4" x 3/4" **Cove Mould** STOCK SPECIES: Alder, Beech, Cherry, Hickory, Jatoba, Mahogany, Maple, Paint Grade, QS Sapele, Red Oak, Walnut, White Oak



HI-70005 1/4" x 3/4" 3/8" x 13/16" Scribe Mould Scribe Mould STOCK SPECIES: STOCK SPECIES: Alder, Beech, Cherry, Alder, Cherry, Hickory, Mahogany, Maple, Paint Grade, Maple, Paint Grade, QS Sapele, Red Oak **Red Oak** Walnut, White Oak



1/4" x 3/4" Screen Mould STOCK SPECIES: Alder, Beech, Cherry, Hickory, Mahogany, Maple, Paint Grade, QS Sapele, Red Oak Walnut, White Oak



White Oak

3/4" x 3/4" **Outside Corner STOCK SPECIES:** Alder, Beech, Cherry, Hickory, Maple, Paint Grade, Red Oak,

1/2" x 3/4" Base Shoe **STOCK SPECIES:** Alder, Knotty Alder, Cherry, Hickory, Jatoba, Mahogany, Maple, Paint Grade, QS Sapele, Red Grandis, Red Oak, VG Fir,

Walnut, White Oak

1/2" x 3/4" **Panel Mould STOCK SPECIES:** Alder, Beech, Cherry, Hickory, Maple, Paint Grade, Red Oak, Walnut,

HI-71000 3/4" x 1-1/8" **Panel Mould** STOCK SPECIES: Alder, Knotty Alder, Beech, Cherry, Hickory, Maple, Paint Grade, Red Oak, Walnut, White Oak White Oak



3/4" x 1-5/16" Panel Mould Alder, Knotty Alder, Beech, Cherry, Maple, Paint Grade, Paint Grade, Red Oak **Red Oak**



FLOORING COMPONENTS



S.A. Walnut, Purple Heart,

Walnut, Wenge

HI-80001 1/4" x 7/16" Flooring Spline **STOCK SPECIES:** Miscellaneous















STOCK SPECIES: Alder, Cherry, Jatoba, Knotty Alder, Maple, Paint Grade, Red Oak, White Oak

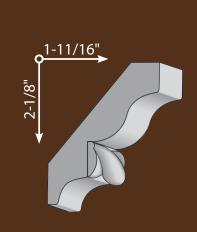


Alder, Cherry, Hickory, Jatoba, Maple, Red Oak, Walnut, White Oak, White Oak Rift & Quarter Sawn, VG Fir

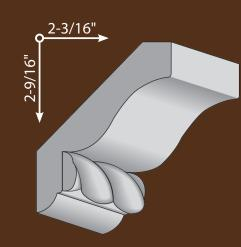


STOCK SPECIES: Alder, Cherry, Hickory, Jatoba, Maple, Red Oak, Walnut, White Oak, White Oak Rift & Quarter Sawn

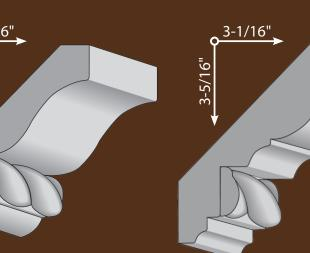
ACCENTED ROPE CROWNS



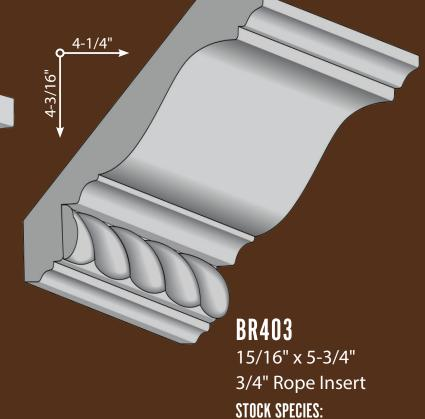
BR452 11/16" x 2-3/4" 1/2" Rope Insert **STOCK SPECIES:** Alder, Cherry, Hard Maple, Paint Grade, Red Oak



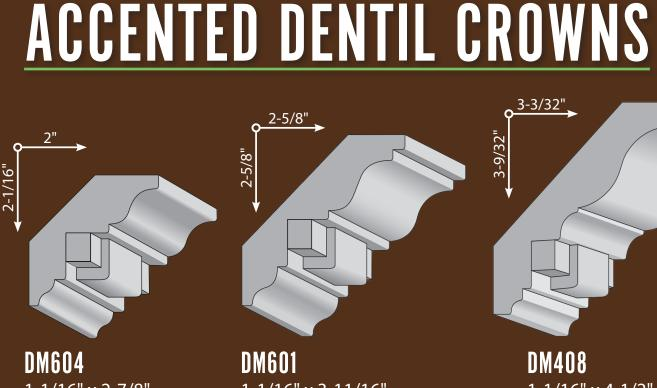
BR401 3/4" x 3-3/8" 1/2" Rope Insert **STOCK SPECIES:** Alder, Beech, Cherry, Hard Maple, Paint Grade, Red Oak



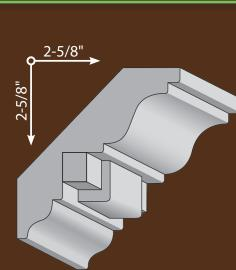
BR408 15/16" x 4-1/2" 3/4" Rope Insert **STOCK SPECIES:** Alder, Cherry, Hard Maple Paint Grade, Red Oak



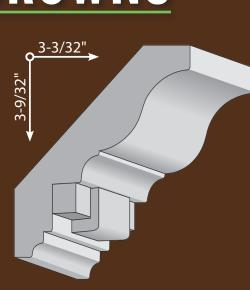
Alder, Cherry, Hard Maple, Paint Grade, Red Oak



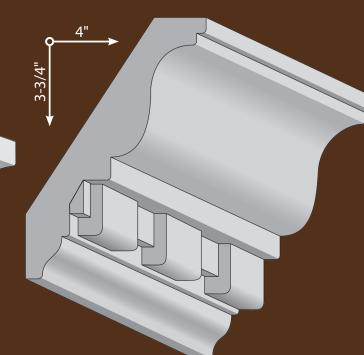
1-1/16" x 2-7/8" **DIS Insert** STOCK SPECIES: Alder, Cherry, Hard Maple, Paint Grade, Red Oak



DM601 1-1/16" x 3-11/16" **DIS Insert** STOCK SPECIES: Alder, Beech, Cherry, Hard Maple Paint Grade, Red Oak



DM408 1-1/16" x 4-1/2" **DIS Insert STOCK SPECIES:** Alder, Cherry, Hard Maple Paint Grade, Red Oak



DM602 1-3/16" x 5-3/8" **DIL Insert** STOCK SPECIES: Alder, Cherry, Hard Maple, Paint Grade, Red Oak

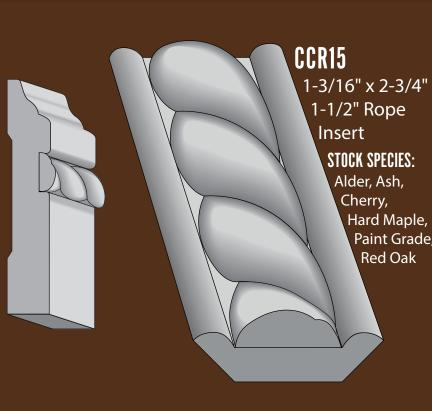
ACCENTED BASE, CABINET CORNER, CASING, & CHAIR RAIL



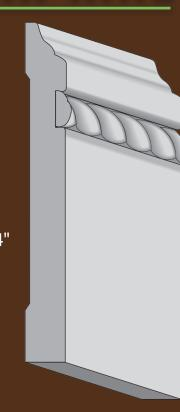
BR402 1-1/16" x 2" 1/2" Rope Insert STOCK SPECIES: **STOCK SPECIES:** Alder, Cherry, Hard Maple, Alder, Cherry, Hard Maple, Paint Grade, Red Oak Paint Grade, Red Oak







BR303B 3/4" x 5-1/4" 1/2" Rope Insert STOCK SPECIES: Alder, Cherry, Hard Maple, Paint Grade, Red Oak



ROPE & DENTIL INSERTS

QUARTER ROUND ROPE MOULDING

BR38QR BR14QR 3/8" Radius 1/4" Radius (.215" x .220") (.335 x .340")

BR34QR BR12QR 1/2" Radius 3/4" Radius (.460" x .465") (.715" x .720") **STOCK SPECIES:** Alder, Ash, Cherry, Hard Maple, Paint Grade, Red Oak

HALF ROUND ROPE MOULDING



BR38 3/8" Diameter (.155" x .370") **BR12** 1/2" Diameter (.220" x .495")

(.280" x .620") **BR34** 3/4" Diameter (.340" x .745")

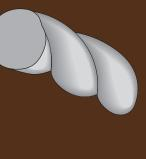
1" Diameter 5/8" Diameter (.465" x .995") **BR1-12** 1-1/2" Diameter (.720" x 1.495")

BR1

STOCK SPECIES: Alder, Ash, Cherry, Hard Maple, Paint Grade, Red Oak

BR58

FULL ROUND ROPE MOULDING



BR38FR 3/8" Diameter (.400")BR12FR 1/2" Diameter (.510")

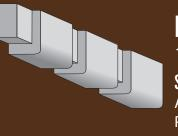
BR58FR 5/8" Diameter (.635")BR34FR 3/4" Diameter (.760")

(1.010")BR1-12FR 1-1/2" Diameter (1.505")

BR1FR

1" Diameter

STOCK SPECIES: Alder, Ash, Cherry, Hard Maple, Paint Grade, Red Oak DENTIL INSERTS



DIS 1/2" x 5/8" **STOCK SPECIES:** Alder, Beech, Cherry, Hard Maple, Paint Grade, Red Oak

DIL 5/8" x 15/16" STOCK SPECIES: Alder, Cherry, Hard Maple, Paint Grade, Red Oak

SHERWOOD - CORPORATE OFFICE 20548 SW Wildrose Place

Sherwood, Oregon 97140 1-800-745-6620 503-692-6620



BEND

MEDFORD

Paint Grade, Red Oak

61520 American Lane Bend, Oregon 97702 541-389-2236

357 Ehrman Way Medford, Oregon 97501 1-800-669-0657 541-779-0404

SEATTLE

KENT

20124 Broadway Ave, Bldg. D Woodinville, Washington 98296 1-888-750-5881 425-420-1050

8621 South 212th St. Bldg. B Kent, Washington 98031 1-888-750-5881 425-420-1050 LUMBER SHEET STOCK

FLOORING MILLWORK

MOULDING